

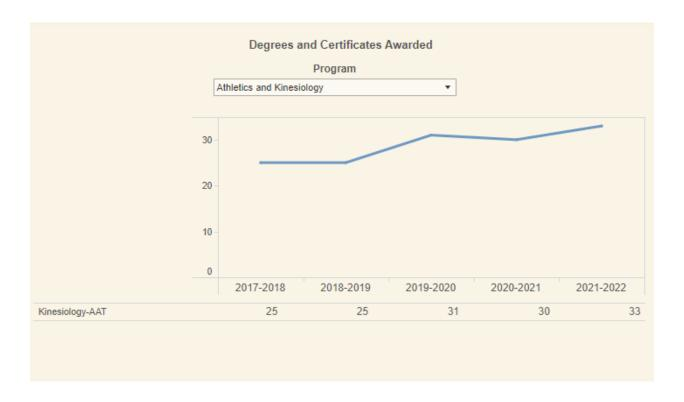


Success Rate Data Tables									
Course	Demographic	2017-20	2018-20	2019-20	2020-20	2021-20			
ICA V02	All	98.0%	96.0%	76.5%	86.5%	93.8%			
ICA V03	All	100.0%	100.0%	100.0%	95.0%	100.0%			
ICA V04	All	100.0%	100.0%	100.0%	100.0%	100.0%			
ICA V05	All	100.0%		92.3%		100.0%			
ICA V06	All		100.0%	94.1%		81.8%			
ICA V07	All	97.1%	96.7%	95.8%	89.7%	92.5%			
ICA V08	All	100.0%		100.0%	100.0%	100.0%			
ICA V13	All	96.4%	95.5%	96.2%	95.8%	97.0%			
ICA V14	All	87.5%	100.0%	100.0%	100.0%	100.0%			
ICA V15	All	92.9%	95.2%	89.3%		78.6%			
ICA V16	All	100.0%		82.4%		83.3%			
ICA V17	All	100.0%		100.0%	100.0%	100.0%			
ICA V18	All	90.0%		88.9%	100.0%	100.0%			
ICA V19	All	100.0%	100.0%	100.0%	92.9%	96.6%			
ICA V20	All	100.0%	100.0%	100.0%	93.3%	95.0%			
ICA V22	All	100.0%	100.0%	100.0%		100.0%			
ICA V23	All	100.0%	100.0%	100.0%	90.9%	93.3%			
ICA V24	All	100.0%	93.3%	90.9%	100.0%	94.1%			
ICA V25	All	94.4%	100.0%	100.0%		100.0%			
ICA V30A	All	100.0%	100.0%	96.4%	100.0%	100.0%			
ICA V30B	All	93.8%	96.5%	93.4%	96.9%	95.1%			
ICA V31A	All				97.0%	92.3%			
ICA V31B	All	97.1%	95.8%	95.1%	97.8%	94.4%			
ICA V36	All	100.0%	100.0%	100.0%		100.0%			
ICA V69	All	97.1%	98.6%	97.9%	98.8%	92.0%			
KIN V02	All	89.7%							
KIN V04	All		90.9%	91.7%					
KIN V06	All		88.2%	91.3%					
KIN V10	All	61.5%	60.2%	62.0%	88.3%	79.2%			
KIN V12	All	74.0%	87.9%	89.4%	70.7%	81.8%			
KIN V16	All	78.5%	75.0%			76.9%			
KIN V18	All	61.2%	55.2%	68.5%	77.8%	81.5%			
KIN V19	All	66.0%	48.7%	62.9%	83.8%	84.3%			
KIN V20	All	86.7%	80.0%	77.1%	82.0%	84.5%			
KIN V21	All	95.8%	95.5%	92.0%	83.3%	76.7%			
KIN V22	All	89.5%	80.0%	85.7%	77.3%	81.1%			
KIN V23	All					85.7%			
KIN V24	All	90.2%	85.4%	92.9%	87.9%	94.2%			
KIN V26	All	63.2%	53.6%	56.3%	86.2%	81.6%			
KIN V28	All	90.0%	88.9%	81.0%	68.4%				
KIN V33	All			83.7%					
KIN V40A	All	93.3%	100.0%	100.0%					
KIN V44A	All	96.8%	91.2%	91.5%	94.9%	93.8%			
KIN V44B	All	81.8%	100.0%	94.4%	100.0%	100.0%			
KIN V46A	All	92.7%	92.9%	90.2%		80.4%			

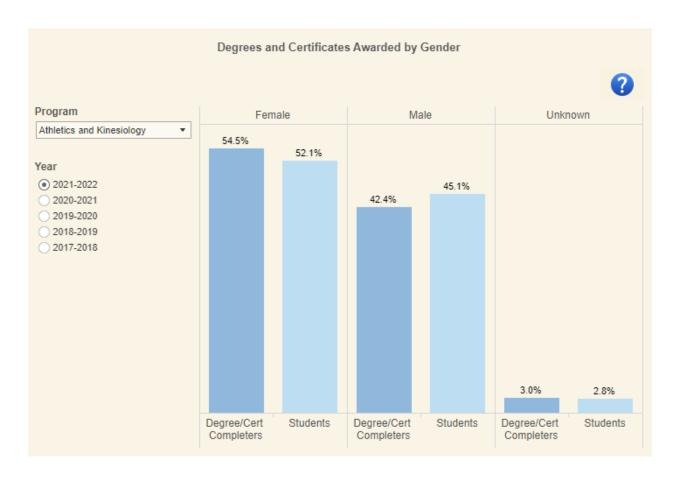
## Athletics-Kin Program Review Data

Success Rate Data Tables										
Course	Demographic	2017-20	2018-20	2019-20	2020-20	2021-20				
KIN V46B	All					100.0%				
KIN V48A	All	93.2%	95.7%	86.7%		93.3%				
KIN V48B	All	66.7%	100.0%	93.8%		100.0%				
KIN V50A	All	81.0%	81.3%	83.0%	82.8%	88.0%				
KIN V50B	All		80.0%							
KIN V52	All	92.3%	87.7%	92.9%	83.9%	77.1%				
KIN V70A	All	79.5%	76.2%	81.1%	83.2%	77.2%				
KIN V70B	All	66.7%	81.8%	85.0%	63.6%	80.0%				
KIN V72	All	52.4%								
KIN V74A	All	82.1%	87.5%	84.8%	84.1%					
KIN V74B	All				86.7%					
KIN V76A	All	82.6%	84.2%	78.6%						
KIN V80	All	83.2%	76.7%	76.2%	69.8%	54.7%				
KIN V81	All	86.1%	82.3%	86.3%	87.3%	89.7%				
KIN V85	All	86.8%	82.9%	70.0%	71.1%					

## Athletics-Kin Program Review Data

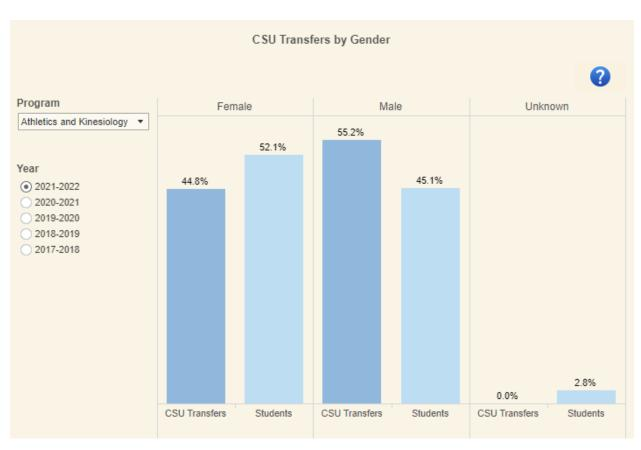












## 5-Year Course Offerings Program Athletics and Kinesiology • Courses in Catalog for 5 Years Pct Not Offered in 5 Years Discipline Not Offered in 5 Years 0 0.0% ICA 25 2 KIN 39 5.1% Courses Not Offered in Past 5 Years Discipline Course1 KIN KIN\_V14 Α.. KIN\_V84