

2020-2021 Annual Report on Educational Master Plan Success Objectives

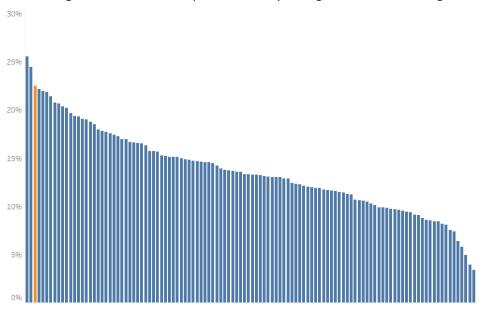
Educational Master Plan Goal 1: Increase the success of our students while closing equity gaps.

Objective 1: Increase the six-year completion rate to be within the top five in the state.

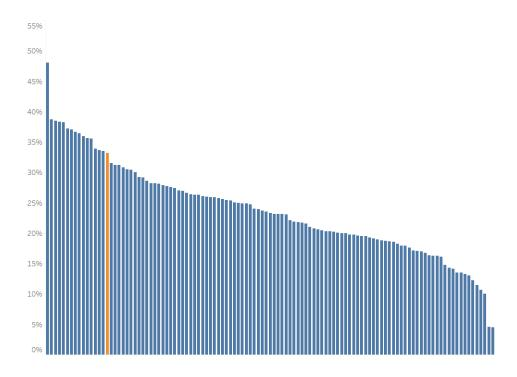
Six-Year Completion Rate - % of completion-seeking students who completed a degree, certificate, or transfer-related outcome within six years.

Note – due to changes in state data systems, the six-year completion rate is not currently available by college. Instead, the 4-year degree/certificate and transfer rates are displayed.





4-Year Transfer Rate by College - 2014-15 Entering Class



April 26, 2021 Page **1** of **6**



4-Year Degree/Cert and Transfer Rates

Entering	4-Year Degree/Cert	State	4-Year	State
Cohort	Completion Rate	Rank	Transfer Rate	Rank
Fall 2015	22.5%	3	-	
Fall 2014	21.6%	3	33.2%	16

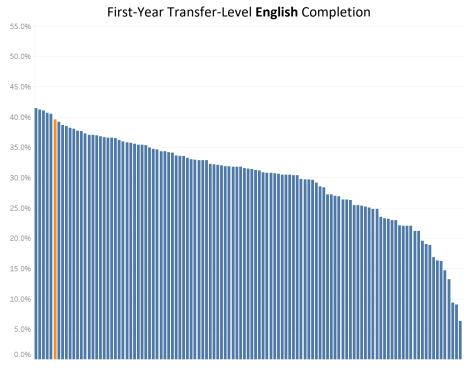
Previous 6-Year Completion Rate Data

	•	
Entering	6-Year	State
Cohort	Completion Rate	Rank
2011-12	49.6%	36
2010-11	53.2%	22
2009-10	50.9%	29
2008-09	51.6%	23
2007-08	54.9%	18

Objective 1a: Close equity gaps between ethnic groups. **Objective 1b:** Close equity gaps between gender groups.

- Click here to view disaggregated award data on VC IE webpage
- Click here to view disaggregated CSU transfer data on VC IE webpage
- Click here to view disaggregated UC transfer data on VC IE webpage

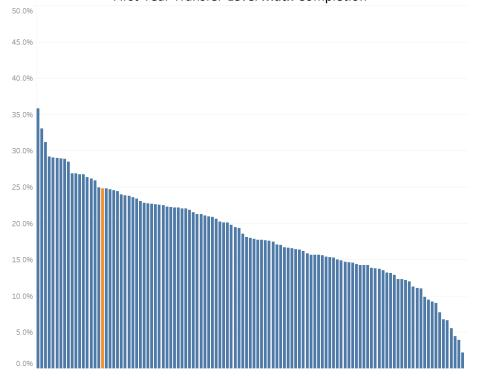
<u>Objective 2: Increase First-Year Transfer-Level English and Math completion rates to be within the top five in the state.</u>



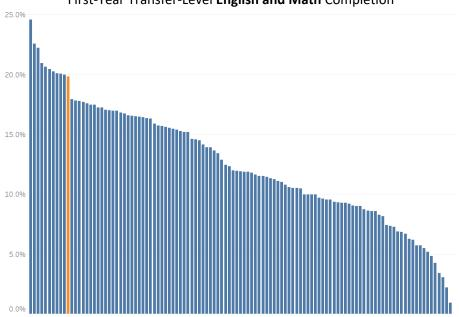
April 26, 2021 Page **2** of **6**



First-Year Transfer-Level Math Completion



First-Year Transfer-Level English and Math Completion



First-Year Transfer-Level English and Math Completion Rates

	Rate	State Rank
English	39.6%	6
Math	24.8%	18
Both	19.8%	11

April 26, 2021 Page **3** of **6**



Objective 2a: Close equity gaps between ethnic groups. (Awaiting CCCCO Data Update)

Objective 2b: Close equity gaps between gender groups. (Awaiting CCCCO Data Update)

Objective 2c: Ensure that at least 90% of new students are prepared for transfer-level Math and English

by the end of their first year [Sail to Success]. (See data above)

Objective 3: Increase the course success rate to be within the top five in the state.

Course success rate - % of A, B, C, and P grades out of all grades assigned (including W's).



65.0%					
03.070	Fall 2015	Fall 2016	Fall 2017	Fall 2018	Fall 2019
─ VC	72.3%	74.0%	76.0%	74.2%	75.0%
State	69.7%	70.4%	70.9%	71.2%	71.0%

	Course	State
Semester	Success Rate	Rank
Fall 2019	75.0%	15
Fall 2018	74.2%	29
Fall 2017	76.0%	11
Fall 2016	74.0%	16
Fall 2015	72.3%	30

Objective 3a: Close equity gaps between ethnic groups. **Objective 3b**: Close equity gaps between gender groups.

• Click here to view disaggregated course success rate data on VC IE webpage

April 26, 2021 Page **4** of **6**

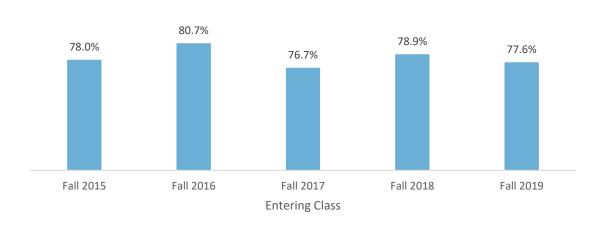


Objective 4: Increase the fall-to-spring persistence rate to 85% and the fall-to-fall rate to 70%.

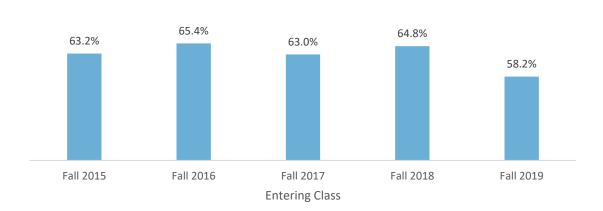
Fall-to-spring persistence rate - % of first-time fall students who enroll in the subsequent spring semester.

Fall-to-fall persistence rate - % of first-time fall students who enroll in the subsequent fall semester.

Fall-to-Spring Persistence Rate



Fall-to-Fall Persistence Rate



Click here to view persistence rate equity data on the VC IE webpage

April 26, 2021 Page **5** of **6**



Objective 5: Ensure that at least 95% of first-time students receive Student Success and Support Program (SSSP) services.

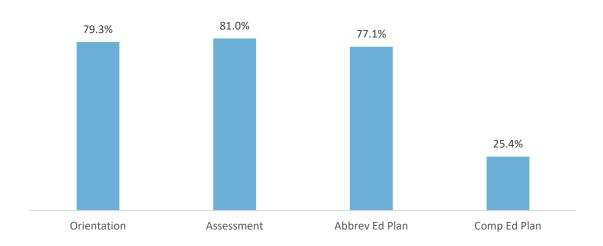
Objective 5a: Ensure that at least 95% of first-time students complete orientation in their first year.

Objective 5b: Ensure that at least 95% of first-time students complete assessment in their first year.

Objective 5c: Ensure that at least 95% of first-time students complete an abbreviated educational plan in their first year.

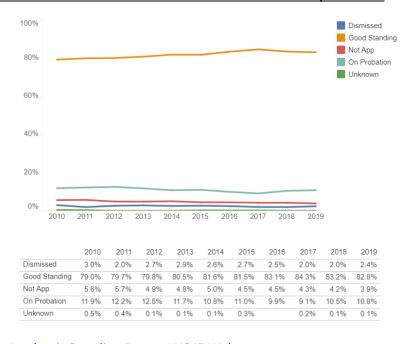
Objective 5d: Ensure that at least 75% of first-time students complete a comprehensive educational plan within their first year.

2019-2020 New Students who Completed SSSP Services in their First Year



- Objective 5e: Close equity gaps between ethnic groups.
- Objective 5f: Close equity gaps between gender groups.
 - o Click here to view equity data on VC IE webpage

Objective 6: Ensure that fewer than 10% of students are on academic probation.



Click Here to View Academic Standing Data on VC IE Webpage

April 26, 2021 Page **6** of **6**