

#### **Section A - Enrollment and Demographics**

Examine the enrollment and demographic data in Section A of the datasheet.

1. Is your program's enrollment increasing, decreasing, or remaining constant? Increasing

2	Describe the reason(s) for the trend in your program's enrollment (600 characters max).
	There is a slight increase from 2010 but we haven't had a full time CS person during this time and so we haven't been able to offer all the classes that we need to. Students have been forced to look elsewhere for the classes that they need.
	<ul> <li>Are the demographics of students in your program similar to those of the College, as a whole?</li> <li>Yes</li> <li>If no, please describe why they differ (600 characters max).</li> </ul>

5. Are you able to increase your program's enrollment and/or enroll more students from underrepresented groups?

No



_	If no, please describe why your program is unable to do this. (600 characters max).
V	We can't accomplish this until we get a full time faculty member in the department.
amin credi	n B - Course Success Rate  ne your program's course success rate data in Section B of the datasheet. To satisfy an itation requirement, the College has set a standard of 66.7% for the course success rate that all ms are expected to meet.
_	Was your program's course success rate in 2014 higher than the college standard of 66.7%?
2.	Yes Was your program's course success rate in 2014 higher than the overall college success rate? Yes
3.	Is your program's course success rate increasing, decreasing, or remaining constant?  Decreasing
4.	Are there gaps between demographic groups (ethnicity, gender) in your program's course success rate? Yes
5.	Briefly describe the reason(s) for the trend in your program's course success rate, and for any gaps between demographic groups (600 characters max).
у	Different ethnic groups have higher success rates each year. No one group donminating for all five years. Althought the success rate of hispanic students is lower for most of the five year period. Female students had higher success rates than the males students for most of the five years.
6.	Are you able to increase your program's course success rate and/or close gaps between demographic groups?

No



7. If no, why not? (600 characters max)

We need a full time full time faculty member in the department so that we can address equation
success rates among our students.

#### **Section C - Productivity**

Examine your program's productivity data in Section C of the datasheet. The college has set an overall productivity standard of 525.

1. Was your program's productivity in 2014 higher, lower, or equal to the overall college standard of 525?

Higher

- 2. Is your program's productivity increasing, decreasing, or remaining constant? Increasing
- 3. Is your program's course fill rate increasing, decreasing, or remaining constant? Increasing
- 4. Briefly describe the reasons for the trends in your program's productivity and course fill rate (600 characters max).

(ood characters max).									
There was a very slight increase in our course fill rate and our productivity.									

5. Are you able to increase your productivity and/or course fill rate? No



6. If no, why not? (600 characters max)

	Ve need a full time full time faculty member in the department in order to increase our productivi nd course fill rate.
ion	D - Degrees and Certificates Awarded
1.	Does your program offer a degree or certificate of achievement?  No
	If yes, please examine the degree and certificate data on Section D of the datasheet and answer the questions below. If no, skip to Section E.
	To satisfy an accreditation requirement, the college has set a standard to award a minimum of 1,178 degrees and certificates each year.
2.	Briefly describe the trend in the number of degrees and certificates that your program has awarded over the last five years (600 characters max).

Programs that have awarded fewer than 15 degrees and certificates over the past five years may be placed on possible discontinuance.

3. Has your program awarded fewer than 15 total degrees and certificates over the past five years? Yes



4.	If yes, please describe the reason(s) why your program has awarded fewer than 15 total degrees and certificates (600 characters max). Also please create an initiative in Section H that describes how your program will increase the number of degrees/certificates awarded, and what resources, if any, are necessary to achieve it.
	Our program does not offer a degree.
5. 6.	degrees and certificates? - Select -
7.	Are you able to increase the number of degrees/certificates that your program awards each year and/or close any gaps between demographic groups?  No
	If yes, please create an initiative in Section H that describes how your program will do this, and what resources, if any, are necessary to achieve it.



8. If no, why not? (600 characters max)	
We don't currently have a degree program in CS. We hope to develop one as soon as we have	e a full
time CS person.	
on E - Student Learning Outcomes	
on L - Student Learning Outcomes	
Are there any courses your program offers that have never been assessed?	
Yes	
2. If yes, why haven't they been assessed? (600 characters max)	
There are no full-time faculty members in Computer Science. The courses offered in the past	•
have been taught by an adjunct. There has been very little SLO work done, and so there is no	
SLO data to work with. We have a plan to write and assess one of them next semester and the	
two will be assessed when the class is offered next. We're working toward being able to gath	ier data
that will be meaningful to Computer Science and the college as a whole.	
. What percentage of your program's courses have assessed at least half of their SLO's?	
0%	
. Have you made any changes to courses based on the results of SLO assessment?	
No	
, , ,	g.
(600 characters max).	
	g. ——



0 Courses

3

### 2015-2016 Program Review Computer Science

6.	How many courses have assessed SLO's, implemented a change, and then re-assessed the SLO's
	(i.e. "closed the loop")?

7. How closely have you adhered to your SLO rotational plan? Not at All

8	3. Did anything impede your ability to adhere to your SLO rotational plan? (600 characters max)
	It has been difficult to adhere to the plan or even complete the rotational plan because we have no
	full-time faculty members in Computer Science. Often classes get canceled either because we don't

have someone to teach the class or we hire someone late and students have already found the classes that they need somewhere else.

9. How does your program facilitate the achievement of the college's institutional learning outcomes? (600 characters max)

Almost all of our classes map to ISLO # 2 (Quantitative Reasoning). CS courses significantly contribute to the development of quantitative reasoning skills of our students which are necessary for every aspect of their studies here at the college, and as they go out into the community and the workforce.

- 10. How many department/program meetings have you held in the previous year in which SLO's have been discussed?
- 11. Are you able to improve the student learning outcomes for your program (i.e. number of SLO's assessed, adherence to rotational plan, student SLO attainment, etc.)?

  Yes



	If no, why not? (600 characters max)
	n F - Budget
	Have there been any significant changes in your program's budget over the past 3 years?
2.	No
	No



### **Section G - Previous Year Initiatives**

Program	Funding Category	Initiative ID	Initiative Title	Initiative Description	Cost	Grants/ Categorical	College Funds	Program Priority	Division Priority	Committee Priority	College Priority	Funded	Status	Outcome
Computer Science	Faculty	CS1301	Full Time Computer Science Faculty Hire	A tenure track computer science faculty position to support the needs of the department. Ranked number 1 priority by the division.	120,000		120,00	H	Н	H	H	Yes	Pending	
												- Select -	- Select -	
					·							- Select -	- Select -	
												- Select -	- Select -	

#### Section H – 2015-2016 Initiatives

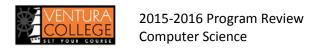
Program	Initiative ID	Initiative Title	Initiative Description	Cost	Funding Source	Initiative Category	Educational Master Plan Goal	Expected Improvement	Program Priority	Division Priority	Committee Priority	College Priority
					- Select -	- Select -	Goal 1 Goal 2 Goal 3 Goal 4 Goal 5	Enrollment # Under- represented students Course Success Rate Productivity/ Fill Rate Degrees/ Certificates Close equity gaps	Req High Med Low	Req High Med Low	Req High Med Low	Req High Med Low
					- Select -	- Select -	Goal 1 Goal 2 Goal 3 Goal 4 Goal 5	Enrollment # Under- represented students Course Success Rate Productivity/ Fill Rate Degrees/ Certificates Close equity gaps	Req High Med Low	Req High Med Low	Req High Med Low	Req High Med Low



Program	Initiative ID	Initiative Title	Initiative Description	Cost	Funding Source	Initiative Category	Educational Master Plan Goal	Expected	Program Priority	Division Priority	Committee Priority	College Priority
					- Select -	- Select -	Goal 1 Goal 2 Goal 3 Goal 4 Goal 5	Enrollment # Under- represented students Course Success Rate Productivity/ Fill Rate Degrees/ Certificates Close equity gaps	Req High Med Low	Req High Med Low	Req High Med Low	Req High Med Low
					- Select -	- Select -	Goal 1 Goal 2 Goal 3 Goal 4 Goal 5	Enrollment # Under- represented students Course Success Rate Productivity/ Fill Rate Degrees/ Certificates Close equity gaps	Req High Med Low	Req High Med Low	Req High Med Low	Req High Low

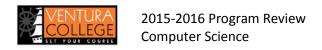


Program	Initiative ID	Initiative Title	Initiative Description	Cost	Funding Source	Initiative Category	Educational Master Plan Goal	Expected	Program Priority	Division Priority	Committee Priority	College Priority
					- Select -	- Select -	Goal 1 Goal 2 Goal 3 Goal 4 Goal 5	Enrollment # Under- represented students Course Success Rate Productivity/ Fill Rate Degrees/ Certificates Close equity gaps	Req High Med Low	Req High Med Low	Req High Med Low	Req High Med Low
					- Select -	- Select -	Goal 1 Goal 2 Goal 3 Goal 4 Goal 5	Enrollment # Under- represented students Course Success Rate Productivity/ Fill Rate Degrees/ Certificates Close equity gaps	Req High Med Low	Req High Med Low	Req High Med Low	Req High Low



#### **Educational Master Plan Goals**

- **Goal 1:** Continuously improve educational programs and services to meet student, community, and workforce development needs.
- **Goal 2:** Provide students with information and access to diverse and comprehensive support services that lead to their success.
- **Goal 3:** Partner with local and regional organizations to achieve mutual goals and strengthen the College, the community and the area's economic vitality.
- **Goal 4:** Continuously enhance institutional operations and effectiveness.
- **Goal 5:** Implement the Ventura College East Campus Educational Plan.



#### <u>Section I – Process Assessment</u>

How have the changes in the program review process this year worked for your area?

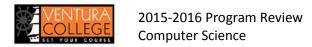
### Appeals

After the program review process is complete, your program has the right to appeal the ranking of initiatives (i.e. initiatives that should have been ranked high but were not, initiatives that were ranked high but should not have been), the division's decision to support/not support program discontinuance, or the process (either within the department/program or the division) itself.

If you choose to appeal, please complete the Appeals form (Appendix E) that explains and supports your position. Forms are located at the Program Review VC website.

The appeal will be handled at the next higher level of the program review process.

Section I – Submission Verification
Preparer:
Dates met (include email discussions):
List of Faculty who participated in the program Review Process:
Preparer Verification:
I verify that this program document was completed in accordance with the program review process.
Dean Verification:
I verify that I have reviewed this program review document and find it complete. <i>The dean may also provide comments (aptional):</i>



#### **APPEAL FORM**

The program review appeals process is available to any faculty, staff, or administrator who feels strongly that the prioritization of initiatives (i.e. initiatives that were not ranked high but should have been, initiatives that were ranked high but should not have been), the decision to support or not support program discontinuance, or the process followed by the division should be reviewed by the College Planning Council.

nd program)
_
Faculty
Personnel – Other
Equipment- Computer
Equipment – Other
Facilities
Operating Budget
Program Discontinuance
Other (Please specify)
t was used to prioritize the initiative(s) being appealed:
r asking that the prioritization of an initiative/resource request be
College Planning Council You will be notified of your time to present