## **Section A - Enrollment and Demographics**

Examine the enrollment and demographic data in Section A of the datasheet.

1. Is your program's enrollment increasing, decreasing, or remaining constant? Increasing

2	2. Describe the reason(s) for the trend in your program's enrollment (600 characters max).
	The art department has been able to schedule more of the classes that had been cut from the
	schedule during the economic down turn. Caps were raised in some art appreciation classes.
3	3. Are the demographics of students in your program similar to those of the College, as a whole?
	Yes
4	1. If no, please describe why they differ (600 characters max).

5. Are you able to increase your program's enrollment and/or enroll more students from underrepresented groups?

No

If yes, please create an initiative in Section H that describes how your program will do this, and what resources, if any, are necessary to achieve it.

	'Under represented groups" are substantially represented in the art department already.
	n B - Course Success Rate
	ne your program's course success rate data in Section B of the datasheet. To satisfy an itation requirement, the College has set a standard of 66.7% for the course success rate that all
	ms are expected to meet.
1.	Was your program's course success rate in 2014 higher than the college standard of 66.7%? Yes
2.	Was your program's course success rate in 2014 higher than the overall college success rate? Yes
3.	Is your program's course success rate increasing, decreasing, or remaining constant? Remaining Constant
4.	Are there gaps between demographic groups (ethnicity, gender) in your program's course success rate? Yes
5.	Briefly describe the reason(s) for the trend in your program's course success rate, and for any gaps between demographic groups (600 characters max).
	Our demographic breakdown and rate of success within those groups are consistant with the college rates.
6.	Are you able to increase your program's course success rate and/or close gaps between demographic groups?  No

If yes, please create an initiative in Section H that describes how your program will do this, and

what resources, if any, are necessary to achieve it.

7. II IIO, WIIV IIOL! (DUU CHAI'ACLEI'S IIIA	7.	If no, why	/ not?	(600 characters max
--	----	------------	--------	---------------------

The success rates of different demographic groups are consistant will the success rates of the college as a whole. The success rate of all groups are typically higher in art and photography classes than they are for lecture classes.

#### **Section C - Productivity**

Examine your program's productivity data in Section C of the datasheet. The college has set an overall productivity standard of 525.

1. Was your program's productivity in 2014 higher, lower, or equal to the overall college standard of 525?

Higher

- 2. Is your program's productivity increasing, decreasing, or remaining constant? Remaining Constant
- 3. Is your program's course fill rate increasing, decreasing, or remaining constant? Remaining Constant
- 4. Briefly describe the reasons for the trends in your program's productivity and course fill rate (600 characters max).

Our studio classes have a necessary cap of 25 students. As a program overall we are able to achieve or surpass the 525 standard but it is unreasonable to have expectations for our productivity increasing in studio classes.

5. Are you able to increase your productivity and/or course fill rate? Yes

If yes, please create an initiative in Section H that describes how your program will do this, and what resources, if any, are necessary to achieve it.

6.	If no, why	/ not? (6	00 characters max)
----	------------	-----------	--------------------

Our art and photography classes maintain a necessary enrollment cap of 25 students. Most of our classes have a good fill rate. If we offered a degree in digital art those classes would achieve a higher
fill rate. We are now waiting for the state to create a TMC in digital art.

#### Section D - Degrees and Certificates Awarded

Does your program offer a degree or certificate of achievement?
 Yes

If yes, please examine the degree and certificate data on Section D of the datasheet and answer the questions below. If no, skip to Section E.

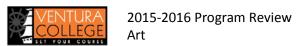
To satisfy an accreditation requirement, the college has set a standard to award a minimum of 1,178 degrees and certificates each year.

2. Briefly describe the trend in the number of degrees and certificates that your program has awarded over the last five years (600 characters max).

In 2010 we awarded three degrees and certificates. In 2014 33 were awarded.

Programs that have awarded fewer than 15 degrees and certificates over the past five years may be placed on possible discontinuance.

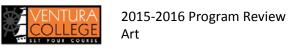
3. Has your program awarded fewer than 15 total degrees and certificates over the past five years? No



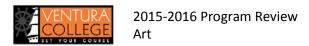
4.	If yes, please describe the reason(s) why your program has awarded fewer than 15 total degrees and certificates (600 characters max). Also please create an initiative in Section H that describes how your program will increase the number of degrees/certificates awarded, and what resources, if any, are necessary to achieve it.
5.	Are there gaps between demographic groups (ethnicity, gender) in your program's awarding of degrees and certificates?  No
6.	If yes, please describe the reasons for any gaps between demographic groups (600 characters max).
	Alispanic students are receiving awards at the highest rate of all groups`. More women than men are achiving awards.
7.	Are you able to increase the number of degrees/certificates that your program awards each year and/or close any gaps between demographic groups?  Yes

If yes, please create an initiative in Section H that describes how your program will do this, and

what resources, if any, are necessary to achieve it.



8.	If no, why not? (600 characters max)
ection	n E - Student Learning Outcomes
1.	Are there any courses your program offers that have never been assessed?  No
2.	If yes, why haven't they been assessed? (600 characters max)
Ţ	
3.	What percentage of your program's courses have assessed at least half of their SLO's?
4	100%
4.	Have you made any changes to courses based on the results of SLO assessment?  No
5.	If yes, briefly describe the changes were made and the impact they had on student learning.
٦.	(600 characters max).
	(000 characters max).



6. How many courses have assessed SLO's, implemented a change, and then re-assessed the SLO's (i.e. "closed the loop")?

51 Courses

7. How closely have you adhered to your SLO rotational plan?

	Mostly
8.	Did anything impede your ability to adhere to your SLO rotational plan? (600 characters max)
	Certain classes were cancelled disrupting the cycle.
9.	How does your program facilitate the achievement of the college's institutional learning outcomes? (600 characters max)
	We asseess ISLOs at the same time we assess CSLOs.
10	. How many department/program meetings have you held in the previous year in which SLO's

have been discussed?

4

11. Are you able to improve the student learning outcomes for your program (i.e. number of SLO's assessed, adherence to rotational plan, student SLO attainment, etc.)? No

If yes, please create an initiative in Section H that describes how your program will do this, and what resources, if any, are necessary to achieve it.

12. If no, why not? (600 characters m
---------------------------------------

Students in art studio achieve outcomes at such a high rate that faculty have agreed to keep doing what we do and not make any changes. Lead faculty regularly discuss the ongoing outcomes in their classes and share assignments that achieve good results.

## Section F - Budget

- 1. Have there been any significant changes in your program's budget over the past 3 years? Yes
- 2. How have these changes impacted student learning? (600 characters max)

9. (case a graph of the part o
Updating equipment has allowed our students to continue to achieve success at a high rate.

### **Section G - Previous Year Initiatives**

Program	Funding Category	Initiative ID	Initiative Title	Initiative Description	Cost	Grants/ Categorical	College Funds	Program Priority	Division Priority	Committee Priority	College Priority	Funded	Status	Outcome
Art History	Faculty	AH1306	Full Time Art Historian	A tenure track Art History instructor to meet the demands of the department.	120,000		120,00 0	Н	Н	М		No	Ongoing	This initiative will be a priority for the third year.
Art	Computer	Art 1404 and Art 1501conti nued.	Digital Lab/ 10 Mac Book Pro Computers/ Graphic Pads and Printers, and 1502 10 Dell PC computers, and 5 additional Mac Book Pros to complete a 25 seat lab for full class use. Adding the PC will provide students with the ability to be cross	Last two years we asked for 10 Mac Book Pros and Graphic Pads to support Digital art needs in our Digital Arts and Photography area. We did not receive this requested material. This year our need has grown greater we need15 computers and pads to create a full use lab in our	64,000		40,000	R	R	H		Yes	Ongoing	Once we get the equipment our MAC- 205 lab will be updated.Our photgraphy classroom will function efficiently.



platform.	25 seat						
Also need 5	Photography						
Mac Book	area (we						
Pros in MAC	currently only						
205 digital	have 10 to						
Lab to	share.) We						
complete a	also need 5						
30 seat	computers						
class. Need	and pads to						
graphic pads							
to	MAC 205 lab						
accompany	which						
each.	currently only						
	supports 25						
	students. We						
	also need a						
	lock lap top						
	storage						
	container to						
	prevent theft.						
	All together						
	this is a cost						
	of 64,000.						
	\$2,300 per						
	mac						
	computer and						
	pad x 10, plus						
	10 Dell PC						
	computers						
	@2,000 with						
	pads, 20 pads						
	at 500 each,						
	and a locking						
	storage						
	container						
	which is						
	approximatel						
	y \$11,000.						
	y 711,000.			l			



Art	Computer	Art 1501	MAC 205	This year			R	R	Н	Yes	Ongoing	
			Digital Lab	when we	62,500	33,300					- 0- 0	
			replacement	moved the	,	,						
			costs	Digital								
				Computer Lab								
				to MAC 205								
				we were								
				advised by IT								
				that it was								
				time to								
				replace all 25								
				computers in								
				this class								
				room. This is								
				a mix of PC								
				and MAC								
				computers.								
				Each								
				computer has								
				a graphic								
				Wacom style								
				Pad for								
				operation as								
				well. Total								
				costs for								
				replacing lab.								
				\$2000 per								
				computer,								
				\$500 per								
				graphic								
				Wacom tablet								
				pads, total								
				\$2500 x 25								
				stations =								
				62,500								
Art	Computer	Art 1509	IPADS for 6	IPADS have			L	L	L	No	Ongoing	
			full time arts	been shown	9,850	9,850						
			faculty	to increase								

	_	1	1		П	1	1			1	1		T	
				faculty ability										
				to support										
				students in										
				the										
				classroom.										
				We would like										
				to utilize										
				these to										
				improve our										
				interaction										
				with students										
				and support										
				student										
				success.										
				\$379.00 each										
				x 6 faculty										
				plus shipping										
				and handling										
				+										
				approximatel										
				y \$2,000										
Art	Computer	Art 1509	Software	Current				L	L	L		Yes	Completed	Licencing is
			licenses for	licenses do	3,600		3,600							required to
			faculty to	not allow										have a
			use Adobe	faculty to load										digital
			products at	Adobe										presense on
			home for	products on										campus.
			designing	computers										
			courses and	they use										
			grading	outside of										
			student	campus,										
			digital work	however this										
				is needed to										
				stay current										
				on the										
				software.										
				Approx 600										
				per faculty										



				member up to 6 faculty,								
				total \$3,600								
Art	Equipment	Art 1502	3-D Art	To insure			R	Н	Н	Yes	Ongoing	Better serve
Ait	Equipment	AIT 1302	Equipment	continued	19,400	19,400	11	''	''	103	Oligonia	students.
			Equipment	student	13,100	13,100						stadents.
				success in our								
				ceramics,								
				sculpture and								
				3-D Design								
				classes and to								
				be handicap								
				accessible.								
				We need one								
				Amaco No. 16								
				handicap								
				accessible								
				wheel @								
				\$2478.88, and								
				12 Brent								
				Model CXC								
				Pottery								
				Wheels								
				@\$1276.88								
				ea. (all has								
				been funded								
				except for the								
				two pottery								
				wheels)Teachi								
				ng tool to								
				project								
				demonstratio								
				ns onto a								
				screen,								
				\$199.00.								
				Dewalt Angle								
				Grinder,								
				\$196.00, two								



		1	1	I .	1	1	1	ı			1		1	1
				Dewalt small										
				angle grinders										
				@ \$95.00 ea.,										
				four Dewalt										
				cordless drills										
				@216.91 ea.										
				and a Dewalt										
				¼ in. circular										
				saw										
				@\$151.51. 2										
				portable fans										
				for Life										
				Drawing										
				models										
				comfort @										
				45.00 each.										
				total										
Art	Equipment	Art 1504	Painting	Drawing				М	Н	Н		Yes	Completed	
		and 1305	classroom	horses are	3,500		3,500							
			carts, and	bench table										
			drawing	combinations										
			horses, also	used										
			curtains for	specifically in										
			sound	drawing										
			reduction in	classes. The										
			ceramic lab	ones we have										
				are now										
				unstable and										
				risk safety										
				hazards. We										
				need these										
				replaced for										
				student safety										
				and success										
				needs. This is										
				required to										
				perform our										
				class							]			



		1	responsibilitie		I	I				
			s. Each horse							
			is approx.							
			\$370 each.							
			We need 15							
			now, total							
			cost \$5,550,							
			we need to							
			replace							
			painting room							
			taborets the							
			current ones							
			no longer roll							
			and are a							
			safety hazard.							
			We also need							
			stools to							
			replace							
			broken stools							
			in the							
			painting and							
			ceramic							
			areas. Total							
			costs of carts							
			and stools							
			\$3,500. We							
			also need to							
			purchase							
			sound							
			reduction							
			curtains for							
			the							
			temporary							
			ceramic and							
			sculpture lab							
			space that we							
			will use for							
			two years.							
<u> </u>	1	I	- ,	l l		l.				1



				Currently the open space is disrupting student learning as classes are taught side by side without any sound barriers. Cost approximatel y \$850.00								
Art	Equipment	Art 1505	Skeleton for Life Drawing class	Current skeleton is damaged from many years of use.(Has been funded)Stude nts will benefit from fully intact skeleton. \$2,500	2,500	2,500	M	Н	Н	Yes	Completed	Students have full skeletons to work with.
Art	Equipment	Art 1506	Furniture for posing skeletons and models.	Furniture that allows for more variety of posing the skeleton will help protect the skeleton and provide students with more skill development. Cost approximatel y \$500.00	500	500	L	Н	Н	Yes	Completed	More interested and natural poses are possible.



Art	Equipment	Art 1304	2 Cameras for Photography not granted last year and now suffering with another	Camera's are a critical part of a photography program. We have been operating with an	19,495	19	.495	Н	M	М	No	Ongoing	
			year of not being equipped.	insufficient supply and it takes a toll on our student success.									
Art	Equipment	Art 1508	Storage supplies for art supplies to better organize classrooms	Storage containers for organization of classrooms	500	50	0	M	M	M	No	Ongoing	
Art	Equipment	Art 1507	Spools to support canvas and paper	(This has been funded)We purchase paper and canvas in bulk. Having spools to support this will protect the paper and canvas to avoid waste and accurate measurement . Cost \$300.00	300	30	0	L	M	M	Yes	Completed	
Art	Equipment	Art 1508	Hard drives for Art and Photography instructors	Having external hard drives for our Digital Arts	2,000	2,0	000	L	L	L	No	Ongoing	

instructors as well as all arts	
well as all arts	
instructors	
documenting	
student work	
will assure we	
maintain   maintain	
student work	
and examples	
of student	
development.	
Cost,	
\$1,800.00 for	
entire 6 full	
time faculty	
to have	
external hard	
drives.	
Art General ART 1305 Budget for Gallery needs H H H H Yes Ongoing	
Fund Art Galleries operation 5,000 5,000	
funds to bring	
in guests	
artists, pay for	
mailing art, advertisemen	
t of shows,	
gallery	
openings,	
and gallery sitters so we	
can keep the	
doors open	
for students	
and	
community.	
Art General Art 1501 Budget for As the need M M M Yes Ongoing	



Fund	Facilitation to	o teach	2,500	I	2,500	ı		I	I		1
Fulld			2,300		2,500						
		echnology to									
		rt students									
		ontinues to									
		ncrease we									
		ee a growing									
		lemand for									
	-	he									
	-	naintenance									
	1	nd									
		verseeing of									
		ur Digital									
	Wet Lab La	ab and									
	facilitation P	rinting									
	coverage. C	Center. At this									
	р	oint our									
	m	nain Digital									
	A	arts									
	Ir	nstructor has									
	b	een									
	0	verseeing									
		his without									
	C	overage.									
		lowever, the									
		lemand is									
	re	equiring									
		nore and									
		nore time to									
		he level that									
		justifies a									
		tipend									
		imilar to that									
		iven to our									
		hotography									
		Vet Lab									
		nstructor. We									
		ave done a									
		eeds analysis									
		iccus arialysis									J



Art and Music	None	ART1301 Music 1501	Degrees and Certificates	and documented that the digital lab requires a minimum of 3 hours a week oversight and an additional 15 hours a semester preparing the lab for the beginning of the semester and closing the lab at the end of the semester.  Double amount of degrees and	-	-	Н	Н		Yes	Completed	The art department exceded it's
				lab for the beginning of								
				and closing								
	None						H	Н		Yes	Completed	
Music			Certificates		-	-						
		1501										
				certificates								goal and
				awarded. Total 25 by								gave 33 awards in
				end of 2015								2014.
				While this								2014.
				goals has								
				gained partial								
				success the								
				full goal has								
				not yet been								
				reached.								
				Continue								
				working on								
				this.								

### Section H – 2015-2016 Initiatives

Program	Initiative ID	Initiative Title	Initiative Description	Cost	Funding Source	Initiative Category	Educational Master Plan Goal	Expected	Program Priority	Division Priority	Committee Priority	College Priority
Art/Art History	AH1306	Full Time Art Historian	Tenure track Art History instructor to meet the high demands of the department	120,000	College Funds	Faculty	⊠Goal 1 ⊠Goal 2 □Goal 3 ⊠Goal 4 □Goal 5	Enrollment  # Under- represented students  Course Success Rate  Productivity/ Fill Rate  Degrees/ Certificates  Close equity gaps	Req High Med Low	Req High Med Low	Req High Med Low	Req High Low
Art	ART 1601	Lab Technition	Increase ceramic lab tech hours from 700 to 1,000 and make this once again an 11 month position. The current funding does not cover summer classes or allow the tech to work a full semester.		College Funds	Classified	⊠Goal 1 ⊠Goal 2 □Goal 3 ⊠Goal 4 □Goal 5	Enrollment # Under- represented students Course Success Rate Productivity/ Fill Rate Degrees/ Certificates Close equity gaps	⊠Req □ High □ Med □ Low	Req High Med Low	Req High Med Low	Req High Low



Program	Initiative ID	Initiative Title	Initiative Description	Cost	Funding Source	Initiative Category	Educational Master Plan Goal	Expected Improvement	Program Priority	Division Priority	Committee Priority	College Priority
ART	1602	Design Studio Computer Lab.	Changes in curriculum dictate that students must spend half of their time completing projects digitally. Our design classes currently occupy MAC-205 for up to 24 hours per week on a rotating basis. When the SAB remodel is completed we will move out of our swing space and design will move back into CRC-204. We need to convert half of this studio into a computer lab. This will keep students in one classroom and	25,000	College Funds	Computer	⊠Goal 1 ⊠Goal 2 □Goal 3 ⊠Goal 4 □Goal 5	Enrollment # Under- represented students Course Success Rate Productivity/ Fill Rate Degrees/ Certificates Close equity gaps	Req High Med Low	Req High Med Low	Req High Med Low	Req High Low



			free MAC-205 for use for the anticipated FILM program now being developed.									
ART/PHOT/THA	1603	Film Production	Create an interdisciplinary Film production program with art, theatre, music and english departments. Build on courses approved in 2008/09 by the art department, existing and new courses in the theatre and english departments with new classes to be written by the music department.		College Funds	General Fun	Goal 1 Goal 3 Goal 4 Goal 5	Enrollment  # Under- represented students  Course Success Rate  Productivity/ Fill Rate  Degrees/ Certificates  Close equity gaps	Req High Med Low	Req High Med Low	Req High Low	Req High Low
Program	Initiative ID	Initiative Title	Initiative Description	Cost	Funding Source	Initiative Category	Educational Master Plan Goal	Expected Improvement	Program Priority	Division Priority	Committee Priority	College Priority



ART	ART1604	Software Maintenanc e Agreement	Continue funding Software licences required to run classes.	College Funds	Computer	⊠Goal 1 ☐Goal 2 ☑Goal 3 ☑Goal 4 ☐Goal 5	Enrollment # Under- represented students Course Success Rate Productivity/ Fill Rate Degrees/ Certificates	Req High Med Low	Req High Med Low	Req High Med Low	Req High Low
ADT	ADT1604	In annual and	la succession	Callana Funda	Constant from	Mossia	Close equity			Пр.	Прет
ART	ART1604	Increase Enrollmenta nd productivity.	Increase enrollment and productivity by keeping caps high in lecture classes and adding additional classes.	College Funds	General Fun	Goal 1 Goal 2 Goal 3 Goal 4 Goal 5	Enrollment   # Under- represented students  Course Success Rate  Productivity/ Fill Rate  Degrees/ Certificates  Close equity gaps	Req High Low	Req High Med Low	Req High Med Low	Req High Med Low

#### **Educational Master Plan Goals**

- **Goal 1:** Continuously improve educational programs and services to meet student, community, and workforce development needs.
- **Goal 2:** Provide students with information and access to diverse and comprehensive support services that lead to their success.
- **Goal 3:** Partner with local and regional organizations to achieve mutual goals and strengthen the College, the community and the area's economic vitality.
- **Goal 4:** Continuously enhance institutional operations and effectiveness.
- **Goal 5:** Implement the Ventura College East Campus Educational Plan.

#### <u>Section I – Process Assessment</u>

How have the changes in the program review process this year worked for your area?

How would you improve the program review process based on this experience?

### **Appeals**

After the program review process is complete, your program has the right to appeal the ranking of initiatives (i.e. initiatives that should have been ranked high but were not, initiatives that were ranked high but should not have been), the division's decision to support/not support program discontinuance, or the process (either within the department/program or the division) itself.

If you choose to appeal, please complete the Appeals form (Appendix E) that explains and supports your position. Forms are located at the Program Review VC website.

The appeal will be handled at the next higher level of the program review process.
<u>Section I – Submission Verification</u> Preparer:
Dates met (include email discussions):
List of Faculty who participated in the program Review Process:
Preparer Verification:
$\  \  \  \  \  \  \  \  \  \  \  \  \  $
Dean Verification:
☐ I verify that I have reviewed this program review document and find it complete. <i>The dean may also provide comments (optional):</i>

#### **APPEAL FORM**

The program review appeals process is available to any faculty, staff, or administrator who feels strongly that the prioritization of initiatives (i.e. initiatives that were not ranked high but should have been, initiatives that were ranked high but should not have been), the decision to support or not support program discontinuance, or the process followed by the division should be reviewed by the College Planning Council.

Appeal submitted by: (	name and program)
Date:	
Category for appeal:	Faculty
	Personnel – Other
	Equipment- Computer
	Equipment – Other
	Facilities
	Operating Budget
	Program Discontinuance
	Other (Please specify)
Briefly explain the prod	cess that was used to prioritize the initiative(s) being appealed:
Briefly explain the ration changed:	onale for asking that the prioritization of an initiative/resource request be
Anneals will be heard	by the College Planning Council. You will be notified of your time to present.